Indole butyric acid and paclobutrazol in blackberry stem cutting propagation

Ácido indolbutírico y paclobutrazol en la propagación de estacas de mora negra



CARLOS VILCATOMA-MEDINA^{1,5} MAURO BRASIL DIAS TOFANELLI¹ JUAN WALDIR MENDOZA-CORTEZ² JESSICA WELINSKI DE OLIVEIRA D'ANGELO³ JOSÉ GILBERTO SOUSA MEDEIROS⁴

Blackberry fruit cv. Tupy in the experimental plot of the UFPR.

Photo: L.A. Biasi

ABSTRACT

Blackberry is an important species among small fruits that have gained prominence in recent years in family farming in Brazil's southern and southeastern regions. Due to the lack of efficient methods in vegetative propagation, there is a need for exogenous application of growth regulators to promote root development. Therefore, the objective of this study was to evaluate the effect of indole butyric acid (IBA) and paclobutrazol (PBZ) on the rooting of stem cuttings of blackberry cv. Tupy. The cuttings were prepared with a length of 10 cm and planted in 114 cm³ tubes containing medium-sized vermiculite as substrate and conducted in a greenhouse with intermittent misting. The treatments consisted of three concentrations of IBA (500; 1,000 and 2,000 mg L⁻¹) and PBZ (100, 200, and 400 mg mL⁻¹) in addition to the control treatment. A completely randomized experimental design was used in a 4×4 factorial scheme, with three replicates and 10 cuttings per experimental unit. After 120 days, the percentages of rooted cuttings, callus formation, alive, dead, and sprouted cuttings, shoot length, number, length, and fresh weight of roots were evaluated. The use of plant hormones did not have a favorable effect on the propagation of blackberry cv. Tupy through stem cuttings, with inhibition of rooting observed.

Additional key words: auxin; growth regulators; rooting; Rubus sp.

¹ Universidade Federal do Paraná, Programa de Pós-Graduação em Agronomia-Produção Vegetal, Curitiba (Brazil). ORCID Vilcatoma-Medina, C.: https://orcid.org/0000-0001-5745-2102; ORCID Tofanelli, M.B.D.: https://orcid.org/0000-0002-1831-3326

² Universidad Nacional Agraria La Molina, Facultad de Agronomía, Lima (Peru). ORCID Mendoza-Cortez, J.W.: https://orcid.org/0000-0002-2158-0943

³ Serviço Nacional de Aprendizagem Rural-Administração Regional do Estado de Paraná, Curitiba (Brazil). ORCID D'Angelo, J.W.O.: https://orcid.org/0000-0001-7861-1600

⁴ Instituto Federal de Educação, Ciência e Tecnologia do Pará-IFPA, Campus Castanhal, Castanhal (Brazil). ORCID Medeiros, J.G.S.: https://orcid.org/0000-0002-3287-4189

⁵ Corresponding author. catomedina101@gmail.com





RESUMEN

La mora es una especie importante entre los frutos pequeños que han ganado protagonismo en los últimos años en la agricultura familiar del sur y sureste de Brasil. Debido a la falta de métodos eficientes en la propagación vegetativa, existe la necesidad de la aplicación exógena de reguladores del crecimiento para promover el desarrollo de las raíces. Por lo tanto, el objetivo de este estudio fue evaluar el efecto del ácido indolbutírico (AIB) y paclobutrazol (PBZ) en el enraizamiento de estacas de la mora negra cv. Tupi. Las estacas se prepararon con una longitud de 10 cm y se plantaron en tubetes de 114 cm³ que contenían vermiculita de tamaño mediano como sustrato y se llevaron a cabo en un invernadero con nebulización intermitente. Los tratamientos consistieron en tres concentraciones de AIB (500, 1.000 y 2.000 mg L⁻¹) y PBZ (100, 200 y 400 mg mL⁻¹), además del tratamiento control. Se utilizó un diseño experimental completamente al azar en esquema factorial 4×4 , con tres repeticiones y 10 estacas por unidad experimental. Después de 120 días, se evaluaron los porcentajes de estacas enraizadas, formación de callos, estacas vivas, muertas y brotadas, longitud de brotes, número, longitud y peso fresco de raíces. El uso de hormonas vegetales no tuvo efecto favorable en la propagación de la mora negra cv. Tupy a través de estacas, observándose inhibición del enraizamiento.

Palabras clave adicionales: auxina; reguladores de crecimiento; enraizamiento; Rubus sp.

Received: 19-10-2023 Accepted: 06-03-2024 Published: 15-03-2024

INTRODUCTION

The blackberry crop (*Rubus* spp.) is considered an important species within the small fruit group and has been standing out in recent years for presenting good prospects for cultivation in family farming areas (Fachinello *et al.*, 2011; Antunes *et al.*, 2014). In Brazil, cultivation has been increasing considerably, especially in the southern and southeastern regions of the country (Schiavon *et al.*, 2021), where the best climatic conditions are available.

The propagation of blackberries can be mainly carried out through shoots, herbaceous, semi-hardwood, and hardwood cuttings, root cuttings, and tissue culture (Dias *et al.*, 2012; Crosa *et al.*, 2021). According to Antunes *et al.* (2000), the use of stem cuttings as propagation material is recommended, which are collected from the plants during the winter pruning season.

Limitations in the vegetative propagation of species through the method of cuttings are presented by several factors, among which we can mention the lack of efficient methods for rejuvenating adult material and adequate management techniques in the propagation medium (Dias *et al.*, 2015). Ensuring success will depend not only on the genetic potential for rooting, but also on the physiological conditions of the parent plant, the time of year, weather conditions, and hormonal balance (Campbell *et al.*, 2021). For blackberry, specifically, quite varied results have been observed regarding its ability to form adventitious roots from stem cuttings. However, there is a predominance of results that indicate its low capacity for adventitious rooting when it comes to stem cuttings (Picolotto *et al.*, 2015; Hussain *et al.*, 2017).

One method to promote and facilitate root development in the production of difficult-to-root seedlings is the exogenous application of growth regulators (Rocha *et al.*, 2020). Therefore, aiming to increase the rooting of stem cuttings, the use of solutions of indole butyric acid (IBA), a synthetic auxin that induces root initiation, increases and standardizes the number and quality of formed roots (Han *et al.*, 2009; Jamal *et al.*, 2016). This is so true that when applied under an adjusted methodology for each plant, an increase in rooting has been obtained (Pigatto *et al.*, 2018; Ada and Enrico, 2020; Ötvös *et al.*, 2021).

Even with the application of auxins, the results obtained in blackberry propagation by stem cutting have not been very promising (Villa *et al.*, 2003; Campagnolo and Pio, 2012; Debner *et al.*, 2019), which points to the need to develop other propagation techniques that can assist in this process and promote better results. In this regard, other growth regulators have been associated with the adventitious rooting process to promote propagation by stem cuttings. In this case, paclobutrazol (PBZ) stands out, which has been studied in plants with different patterns of adventitious root growth, since, based on the premise that this substance promotes inhibition of gibberellin biosynthesis (Desta and Amare, 2021) and, therefore, inhibition of leaf growth (sprouting), it would favor the formation of adventitious roots in response to the increased transport of hormones and/ or assimilates towards the base of the cuttings in support of adventitious rooting (Zheng *et al.*, 2016; Jabir *et al.*, 2017).

These effects in promoting rooting with PBZ have been observed by Qadri *et al.* (2018), Bueno *et al.* (2021), and İşbilir *et al.* (2022) in promoting roots in juvenile guava cuttings (*Psidium guajava* L.), green blackberry stem cuttings (*Rubus brasiliensis* Mart.), and hardwood blackberry stem cuttings (*Morus nigra* L.), respectively.

For these reasons, the present study aimed to evaluate the rooting of 'Tupy' blackberry (*Rubus* spp.) stem cuttings with the application of growth regulators (IBA and PBZ) at different concentrations.

MATERIALS AND METHODS

The cuttings used in this study were obtained from 'Tupy' blackberry plants grown at the Canguiri Experimental Station, located in the municipality of Pinhais-PR, under the coordinates 25°23'30" S and 49°07'30" W. On August 11, 2019, branches from the middle part of the plants were collected, immediately moistened and placed in plastic bags. The branches were then transported to the greenhouse where they were prepared into 10 cm cuttings, with a bevel cut at the base and a longitudinal cut at the top. Subsequently, the cuttings were disinfected with a 0.5% sodium hypochlorite solution for 10 min and rinsed with running water for 5 min.

The treatments consisted of three hydroalcoholic concentrations (50% v/v) of IBA (500; 1,000 and 2,000 mg L⁻¹) and three concentrations of PBZ (100, 200, and 400 mg mL⁻¹), each for a period of 10 s, in addition to control treatments that were prepared with hydroalcoholic solutions (50% v/v) without adding IBA and PBZ.

The completely randomized experimental design was used in a 4×4 factorial scheme (0; 500; 1,000 and 2,000 mg L⁻¹ of IBA × 0, 100, 200, and 400 mg mL⁻¹ of PBZ) with three replicates and 10 cuttings per experimental unit, totaling 480 cuttings.

The planting of the cuttings was carried out in 114 cm³ plastic tubes containing medium-sized vermiculite as a substrate. The experiments were set up in a greenhouse with intermittent misting at 90% relative humidity (30 s every 30 min from 08:00 am to 05:00 pm and 30 s every 2 h from 05:00 pm to 08:00 am).

The evaluations were carried out 120 d after the experiment installation to obtain data on the percentage of rooted cuttings (considered rooted when they presented at least one adventitious root of 1 mm or more in length), percentage of cuttings with callus (without roots but with callus), percentage of live cuttings (those that did not root or form callus but were not yet necrotic), percentage of dead cuttings (necrotic), percentage of cuttings with sprouts, length of sprouts (measured with a digital caliper), number of roots formed per cutting, the average length of the three largest roots per cutting, and roots fresh weight.

The obtained data were subjected to analysis of variance and subsequent comparison of means by Tukey's test at a 5% significance level, for the variation factors whose effect was significant. The Shapiro-Wilk test was applied to verify the homogeneity of the data, and data transformation by $\sqrt{x + 1}$ or \sqrt{x} was applied depending on the characteristic involved. Polynomial regression was performed when a significant effect was observed for one or both factors, provided that the interaction did not have a significant effect. Equations were considered significant when all their parameter estimates had a probability level of less than 0.05% and a coefficient of determination $(R^2) \leq 0.75\%$. The software Sisvar (Ferreira, 2011) was used as a tool for statistical analysis.

RESULTS AND DISCUSSION

The analysis of variance performed on the observations on root formation and growth of blackberry stem cuttings did not show a significant favorable effect on the treatments performed (Tab. 1), and there was no interaction between the treatments performed with IBA and PBZ, nor the effect isolated from PBZ for none of the traits evaluated. On the contrary, it manifested a significant effect with the IBA treatment, but in a negative way, harming an excellent growth of the cuttings.

Based on the results obtained, in general, the use of growth hormones, either individually or in combination, had a negative effect on the formation of blackberry stem cuttings cv. Tupy. These results were similar to those found in previous studies on blackberry by Andrade *et al.* (2007) and Tadeu *et al.* (2012) when they tested IBA, and by Maia and Botelho (2008) when they separately evaluated IBA and PBZ.

Regarding PBZ, Desta and Amare (2021) found that in different studies, the application of the growth regulator at moderate concentrations stimulated the growth of adventitious roots (length and width) due to the promotion of cell expansion. In contrast, in the study by Qadri *et al.* (2018) using guava cuttings, low concentrations of PBZ not only stimulated optimal root growth but also increased the number of sprouts and survival, due to a greater translocation of carbohydrates in the formation of shoots. However, in this study, PBZ applications at different concentrations had no effect on blackberry cuttings, probably due to the crop's herbaceous nature and the growth regulator's toxicity.

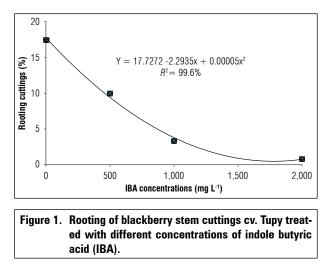
For both the rooting percentage (Fig. 1) and sprouting percentage (Fig. 2) of blackberry stem cuttings of the Tupy cultivar, it was observed that in the absence of the IBA hormone, the highest values were obtained with 17.73 and 28.83%, respectively. On the other hand, the higher the increase in the concentration of the IBA hormone, the greater the damage, with the dose of 500 g L^{-1} presenting the minimum considerable damage in the evaluated variables.

Hartmann *et al.* (2010) and Dias *et al.* (2011) argued that high concentrations of IBA in vegetative propagation via cutting can cause negative effects

Table 1. Summary of the analysis of variance of the means of the characteristics percentage of rooted cuttings (RC), sprouted cuttings (SC), dead cuttings (DC), and with callus (CC), average root length (RL), number of roots (NR), and roots fresh weight (RFW) of woody cuttings of blackberry cv. Tupy treated with indole butyric acid (IBA) and paclobutrazol (PBZ).

E \/	0	RCª (%)		SCª (%)		DCª (%)		CCª (%)		RL⁵ (cm)		NR⁵		RFW⁵ (g)	
FV	GL	ΩM	F	۵M	F	ΩM	F	ΩM	F	ΩM	F	ΩM	F	ΩM	F
IBA	3	19.99	9.45**	41.19	15.36**	7.54	15.88**	17.98	9.29**	18.26	6.22**	5.42	7.19**	0.81	5.93**
PBZ	3	0.40	0.19 ^{ns}	1.18	0.44 ^{ns}	68.28	143.71**	0.61	0.32 ^{ns}	2.72	0.93 ^{ns}	0.46	0.61 ^{ns}	0.13	0.92 ^{ns}
IBAxPBZ	9	4.01	1.89 ^{ns}	2.35	0.87 ^{ns}	19.18	40.38**	3.27	1.69 ^{ns}	1.77	0.60 ^{ns}	0.98	1.30 ^{ns}	0.09	0.70 ^{ns}
CV (%)		65.2		57.4		8.43		72.49		111.8		104.9		121.5	

FV - Variation factor; GL - Degrees of freedom; QM - Mean square; F - F statistic value; CV - Coefficient of variation. * Significant at 0.01% probability; ns not significant. a Data transformed by \sqrt{x} .



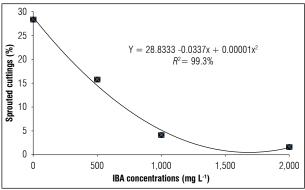


Figure 2. Sprouted blackberry stem cuttings cv. Tupy treated with different concentrations of indole butyric acid (IBA).

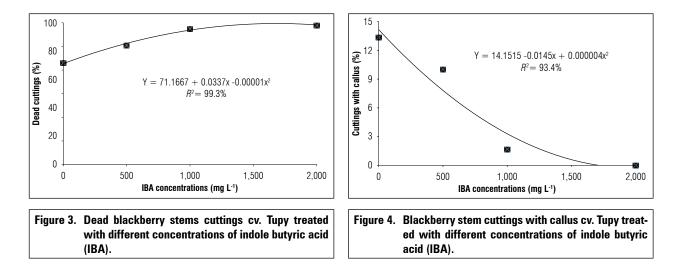
on cuttings such as imbalances in endogenous levels (especially in auxins), and phytotoxicity in rooting induction ultimately resulting in death in blackberry cuttings. This was the case in the present study and in those conducted by Campagnolo and Pio (2012), Moreira *et al.* (2012), Hussain *et al.* (2014), Tiberti *et al.* (2012), Ahmed *et al.* (2018), Villa *et al.* (2018) and Debner *et al.* (2019) in various berry crops and in different seasons, respectively.

Shoot sprouting is one of the most important characteristics in the production of quality seedlings because the presence of new shoots ensures the nutrition of future plants after the depletion of cutting reserves (Gomes and Krinski, 2016). However, in the present research, this did not happen, as the percentage of shoot sprouting was negatively affected by the presence of IBA, and the results indicated that treatment with the growth hormone is dispensable for shoot sprouting in blackberry stem cuttings. These results are in agreement with those obtained by Villa et al. (2003), Tadeu et al. (2012), Campagnolo and Pio (2012), and Tiberti et al. (2012) who reported a reduction in the shoot sprouting of blackberry and 'boysenberry' (hybrid obtained by crossing Rubus ursinus x Rubus idaeus) stem cuttings treated with high concentrations of IBA.

Regarding the evaluation of the percentage of dead cuttings in blackberry, the lowest value was obtained in the absence of the growth regulator (71.17%); however, in the presence of IBA, the highest value was observed (99.22%) at the dose of 1,500 g L⁻¹ (Fig. 3). As for the percentage of callus, the highest value was obtained in the absence of the plant hormone (14.16%), and the presence of IBA hindered callus formation, even leading to zero formation at high concentrations (Fig. 4).

The survival of cuttings in asexual propagation is determined by the complex interaction between environmental and internal factors (Li et al., 2009). In this study, blackberry cuttings that were propagated in the summer were not influenced by it; however, as Han *et al*. (2009) pointed out, the survival of cuttings is mainly determined by internal factors, where carbohydrate reserves are related to the success of higher percentages of rooting. Therefore, we could say that in the present study, the concentrations of IBA interfered with this process, gradually increasing the concentration of synthetic auxin within the tissue and in turn causing mortality of the cuttings. These results were also verified in the studies of Dias et al. (2011), Hussain et al. (2014), and Ahmed et al. (2018) when they evaluated root cuttings and mini cuttings of blackberry, respectively.

In the propagation of cuttings with difficulty in rooting, callus formation is a sign of possible future rooting (Bitencourt *et al.*, 2010). This process is influenced by the increase in the optimal concentration of the hormone IBA, which stimulates root growth and development of the root system (Gilani *et al.*, 2019). However, opposite results were observed in blackberry cuttings in the present study, where the percentage of callus showed similar behavior to the growth parameters already described, that is, callus formation was negatively influenced by IBA doses, as verified by Campagnolo and Pio (2012) in cuttings of the same cultivar of the present study, but which were mounted during the winter. On the other hand, in blackberry cuttings of the Xavante cultivar, no



significant differences were found in callus formation when different IBA concentrations were evaluated (Maia and Botelho, 2008).

Analyzing the effect of the IBA hormone on the growth parameters of blackberry cuttings (Tab. 2), it can be observed that there was a significant difference in the concentrations of the growth regulator. The dose of 500 mg L⁻¹ stood out among the other treatments, with the root length presenting the highest average of 12.14 cm, followed by the absence of the hormone at 8.45 cm. As for the number of roots, the aforementioned dose obtained the highest average of 3.87 compared to the absence of the hormone with 2.00. For the roots fresh weight, the same dose was recorded at 0.58 g, followed by the absence of the hormone at 0.36 g, respectively.

Table 2.	Root length (RL), number of roots (NR), and roots
	fresh weight (RFW) of blackberry stem cuttings
	cv. Tupy treated with different concentrations of
	indole butyric acid (IBA).

IBA (mg L ⁻¹)	RL (cm)	NR	RFW (g)		
0	*8.45 ab***	*2.00 ab***	*0.36 b***		
500	12.14 a	3.87 a	0.58 b 0.09 a		
1,000	2.26 b	1.00 bc			
2,000	0.96 b	0.08 c	0.03 ab		

Means followed by the same letters in the column do not differ from each other by Tukey's test at 5% probability. *Observed data, ***Transformed data $\sqrt{x + 1}$ or by \sqrt{x} .

According to Dutra et al. (2002) and Hilgert et al. (2020), the application of IBA on woody cuttings during the summer can result in a better-developed root system, both quantitatively - in terms of the percentage of rooted cuttings - and qualitatively, with an increase in the length, number, and fresh and dry weight of roots. In this study, it was found that these parameters were affected by IBA concentrations, with high doses of this hormone impairing the growth and regeneration of new tissue in most tender herbaceous cuttings. This effect was observed in different cultivars of blackberry by Andrade et al. (2007), Dias et al. (2011), and Debner et al. (2019). However, in cuttings of the Xavante cultivar of blackberry, this hormone did not show significant effects, as observed by Maia and Botelho (2008).

Rooting is the most important characteristic in the ultimate survival of plants, with the formation of adventitious roots being the first and foremost step toward successful vegetative propagation (Ahmed *et al.*, 2018). For this to occur, physiological states play a significant role (Gehlot *et al.*, 2015), along with hormonal activity and the benefit of correct concentration and application technique of exogenous growth regulators (Nasir *et al.*, 2021).

According to Druege *et al.* (2019), the propagation of cuttings becomes highly sensitive to auxin as a key player in the process of root formation, as well as other components considered influencers of root formation through changes in their homeostasis, transport, or signaling pathways mediated by the hormone. Therefore, the need to avoid using growth regulators for root formation is related to the endogenous concentration of auxins as they are found at favorable levels for rooting (Villa *et al.*, 2018), as it must have occurred with the blackberry cuttings in the present study.

Although scientific advancements have been made in the use of plant hormones for the propagation of blackberry stem cuttings with the aim of reducing the difficulty in rooting, it is important to mention that, in order to better utilize cuttings obtained from pruning, it is necessary to apply growth regulators in reduced concentrations. Additionally, when combined with the season of highest temperatures, this can facilitate and accelerate greater cell differentiation of both root and aerial tissues.

CONCLUSION

The application of isolated or combined IBA and PBZ does not promote adventitious rooting, and PBZ does not enhance the action of IBA in the formation of adventitious roots in stem cuttings of blackberry cv. Tupy.

Conflict of interests: The manuscript was prepared and reviewed with the participation of the authors, who declare that there exists no conflict of interest that puts at risk the validity of the presented results.

BIBLIOGRAPHIC REFERENCES

- Ada, R. and R. Enrico. 2020. Some urea derivatives positively affect adventitious root formation: old concepts and the state of the art. Plants 9(3), 321. Doi: https://doi.org/10.3390/plants9030321
- Ahmed, S., S.R. Roberto, M. Shahab, R. Koyama, R.C. Colombo, I. Hussain, and Q. Sarfaraz. 2018.

Improvement of blackberry rooting using mini cuttings and different methods of IBA application. Int. J. Biosci. 13(2), 1-9.

- Andrade, R.A., A.B.G. Martins, M.T.H. Silva, and I.G. Turolla. 2007. Propagação da amora-preta por estaquia utilizando ácido indolbutírico. Rev. Caatinga 20(2), 79-83.
- Antunes, L.E.C., N.N.J. Chalfun, and M.A. Regina. 2000. Propagação de cultivares de amoreira-preta (*Rubus* spp.) através de estacas lenhosas. Rev. Bras. Frutic. 22(2), 195-199.
- Antunes, L.E.C., I.S. Pereira, L. Picolotto, G.K. Vignolo, and M.A. Gonçalves. 2014. Produção de amoreira-preta no Brasil. Rev. Bras. Frutic. 36(1), 100-111. Doi: https:// doi.org/10.1590/0100-2945-450/13
- Bitencourt, J., K.C. Zuffellato-Ribas, and H.S. Koehler. 2010. Estaquia de *Ginkgo biloba* L. utilizando três substratos. Rev. Bras. Plantas Med. 12(2), 135-140. Doi: https://doi.org/10.1590/S1516-05722010000200002
- Bueno, P.M.C., M.B.D. Tofanelli, W.A. Vendrame, and L.A. Biasi. 2021. Paclobutrazol as an alternative to improve propagation of *Rubus brasiliensis* Mart. Sci. Hortic. 287, 110215. Doi: https://doi.org/10.1016/ j.scienta.2021.110215
- Campagnolo, M.A. and R. Pio. 2012. Enraizamento de estacas caulinares e radiculares de cultivares de amoreira-preta coletadas em diferentes épocas, armazenadas a frio e tratadas com AIB. Cienc. Rural 42(2), 232-237. Doi: https://doi.org/10.1590/ S0103-84782012000200008
- Campbell, S.M., S.L. Anderson, Z.T. Brym, and B.J. Pearson. 2021. Evaluation of substrate composition and exogenous hormone application on vegetative propagule rooting success of essential oil hemp (*Cannabis sativa* L.). PLoS One 16(7), e0249160. Doi: https://doi.org/10.1371/journal.pone.0249160
- Crosa, C.F.R., R.S. Souza, T. Silveira, R.D. Marco, L.E.C. Antunes, and C.R. Martins. 2021. Propagação vegetativa de amoreira-preta das cultivares Tupy y BRS Cainguá. Res. Soc. Dev. 10(4), e23910414104. Doi: https://doi. org/10.33448/rsd-v10i4.14104
- Debner, A.R., H. Hatterman-Valenti, and F. Takeda. 2019. Blackberry propagation limitations when using floricane cuttings. HortTechnology 29(3), 276-282. Doi: https://doi.org/10.21273/HORTTECH04266-18
- Desta, B. and G. Amare. 2021. Paclobutrazol as a plant growth regulator. Chem. Biol. Technol. Agric. 8, 1. Doi: https://doi.org/10.1186/s40538-020-00199-z
- Dias, P.C., G.M. Ataíde, A. Xavier, L.S. Oliveira, and H.N. Paiva. 2015. Propagação vegetativa de Schizolobium amazonicum por estaquia. CERNE 21(3), 379-386. Doi: https://doi.org/10.1590/01047760201521031467

- Dias, J.P.T., E.O. Ono, and J. Duarte Filho. 2011. Enraizamento de estacas de brotações oriundas de estacas radiculares de amoreira-preta. Rev. Bras. Frutic. 33(1), 649-653. Doi: https://doi.org/10.1590/ S0100-29452011000500090
- Dias, J.P.T., K. Takahashi, J. Duarte Filho, and E.O. Ono. 2012. Bioestimulante na promoção da brotação em estacas de raiz de amoreira-preta. Rev. Bras. Frutic. 34(1), 1-7. Doi: https://doi.org/10.1590/ S0100-29452012000100003
- Druege, U., A. Hilo, J.M. Pérez-Pérez, Y. Klopotek, M. Acosta, F. Shahinnia, S. Zerche, P. Franken, and M.R. Hajirezaei. 2019. Molecular and physiological control of adventitious rooting in cuttings: phytohormone action meets resource allocation. Ann. Bot. 123(6), 929-949. Doi: https://doi.org/10.1093/aob/mcy234
- Dutra, L.F., E. Kersten, and J.C. Fachinello. 2002. Época de coleta, ácido indolbutírico e triptofano no enraizamento de estacas de pessegueiro. Sci. Agric. 59(2), 327-333. Doi: https://doi.org/10.1590/ S0103-90162002000200019
- Fachinello, J.C., M.S. Pasa, J.D. Schmtiz, and D.L. Betemps. 2011. Situação e perspectivas da fruticultura de clima temperado no Brasil. Rev. Bras. Frutic. 33(Spe 1), 109-120. Doi: https://doi.org/10.1590/ S0100-29452011000500014
- Ferreira, D.F. 2011. Sisvar: a computer statistical analysis system. Cienc. Agrotec. 35(6), 1039-1042. Doi: https:// doi.org/10.1590/S1413-70542011000600001
- Gehlot, A., A. Tripathi, I.D. Arya, and S. Arya. 2015. Influence of cutting diameter, auxin and rooting substrate on adventitious rooting from hardwood cuttings of *Azadirachta indica* A. Juss (Neem). Adv. For. Sci. 2(3), 49-61.
- Gilani, S.A.Q., K. Shah, I. Ahmed, A. Basit, M. Sajid, A.S. Bano, and U. Shahid. 2019. Influence of indole butyric acid (IBA) concentrations on air layerage in guava (*Psidium guajava* L.) cv. Sufeda. Pure Appl. Biol. 8(1), 355-362. Doi: http://doi.org/10.19045/bspab.2018.700194
- Gomes, E. and D. Krinski. 2016. Propagação vegetativa de *Piper amalago* L. (Piperaceae) em função de tipos de estaca e substratos. Cult. Agron. 25(2), 199-210. Doi: https://doi.org/10.32929/2446-8355.2016v25n 2p199-210
- Han, H., S. Zhang, and X. Sun. 2009. A review on the molecular mechanism of plants rooting modulated by auxin. Afr. J. Biotechnol. 8(3), 348-353.
- Hartmann, H.T., D.E. Kester, F.T. Davies Jr., and R.L. Geneve. 2010. Plant propagation: principles and practices. 8th ed. Prentice Hall, Upper Saddle River, NJ.
- Hilgert, M.A., L.C. Sá, M. Lazarotto, P.V.D. Souza, and C.R. Martins. 2020. Collection period and indolebutyric

acid on the rooting of adult pecan plant cuttings. Pesq. Agropecu. Bras. 55, e01656. Doi: https://doi. org/10.1590/S1678-3921.pab2020.v55.01656

- Hussain, I., A.M. Assis, L.Y. Yamanoto, R. Koyama, and S.R. Roberto. 2014. Indole butyric acid and substrates influence on multiplication of blackberry 'Xavante'. Cienc. Rural 44(10), 1761-1765. Doi: https://doi. org/10.1590/0103-8478cr20131204
- Hussain, I., S.R. Roberto, R.C. Colombo, A.M. Assis, and R. Koyama. 2017. Cutting types collected at different seasons on blackberry multiplication. Rev. Bras. Frutic. 39(3), e-939. Doi: https://doi. org/10.1590/0100-29452017939
- İşbilir, M.E., O. Saraçoğlu, E. Dinçer, A. Donat, and A.A.M. Al-Salihi. 2022. Effects of paclobutrazol applications on rooting performance of black mulberry (*Morus nigra* L.) hardwood cuttings. Turk. J. Agric-Food. Sci. Tech. 10(Spe 1), 2722-2724. Doi: https://doi.org/10.24925/ turjaf.v10isp1.2722-2724.5682
- Jabir, B.M.O., K.B. Kinuthia, M.A. Faroug, F. Nureldinawad, E.M. Muleke, Z. Ahmadzai, and L. Liu. 2017. Effects of gibberellin and gibberellin biosynthesis inhibitor (paclobutrazol) applications on radish (*Raphanus sativus*) taproot expansion and the presence of authentic hormones. Int. J. Agric. Biol. 19(4), 779-786.
- Jamal, A., G. Ayub, A. Rahman, A. Rashid, J. Ali, and M. Shahab. 2016. Effect of IBA (Indole Butyric Acid) levels on the growth and rooting of different cutting types of *Clerodendrum splendens*. Pure Appl. Biol. 5(1), 64-71. Doi: http://doi.org/10.19045/bspab.2016.50009
- Li, S.-W., L. Xue, S. Xu, H. Feng, and L. An. 2009. Mediators, genes and signaling in adventitious rooting. Bot. Rev. 75, 230-247. Doi: https://doi.org/10.1007/ s12229-009-9029-9
- Maia, A.J. and R.V. Botelho. 2008. Reguladores vegetais no enraizamento de estacas lenhosas da amoreira-preta cv. Xavante. Semina: Ciênc. Agrar. 29(2), 323-330. Doi: https://doi.org/10.5433/1679-0359.2008v29n2p323
- Moreira, R.A., J.D. Ramos, M.C.M. Cruz, L. Villar, and O.M. Hafle. 2012. Ácido indolbutírico e polímero hidroabsorvente no enraizamento de estacas de amoreira-preta. Rev. Sci. Agrar. Parana. 11(1), 74-81. Doi: https://doi.org/10.18188/sap.v11i1.4435
- Nasir, N.N.N.M., M.M. Khandaker, K.S. Mohd, N.A. Badaluddin, N. Osman, and N. Mat. 2021. Effect of hydrogen peroxide on plant growth, photosynthesis, leaf histology and rubisco gene expression of the *Ficus deltoidea* Jack Var. *Deltoidea* Jack. J. Plant. Growth Regul. 40, 1950-1971. Doi: https://doi.org/10.1007/ s00344-020-10243-9
- Ötvös, K., M. Marconi, A. Vega, J. O'Brien, A. Johnson, R. Abualia, L. Antonielli, J.C. Antonielli, J.C. Montesinos, Y. Zhang, S. Tan, C. Cuesta, C. Artner, E. Bouguyon, A. Gojon, J. Friml, R.A. Gutiérrez, K. Wabnik, and

E. Benková. 2021. Modulation of plant root growth by nitrogen source-defined regulation of polar auxin transport. EMBO J. 40, e106862. Doi: https://doi. org/10.15252/embj.2020106862

- Picolotto, L., G.K. Vignolo, I.S. Pereira, M.A. Goncalves, and L.E.C. Antunes. 2015. Enraizamento de estacas de amoreira-preta em função da adubação nitrogenada na planta matriz. Rev. Ceres. 62(3), 294-300. Doi: https:// doi.org/10.1590/0034-737X201562030009
- Pigatto, G.B., E.N. Gomes, J.C. Tomasi, A.P. Ferriani, and C. Deschamps. 2018. Effects of indolebutyric acid, stem cutting positions and substrates on the vegetative propagation of *Stevia rebaudiana* Bertoni. Rev. Colomb. Cienc. Hortic. 12(1), 202-211. Doi: https://doi. org/10.17584/rcch.2018v12i1.6631
- Qadri, R., M.T. Akram, I. Khan, M. Azam, N. Nisar, M.A. Ghani, M. Tanveer, and M.M. Khan. 2018. Response of guava (*Psidium guajava* L.) softwood cuttings to paclobutrazol application in different rooting media. Bangladesh J. Bot. 47(3), 361-367. Doi: https://doi. org/10.3329/bjb.v47i3.38653
- Rocha, L.C., F.A. Teixeira, M.S. Pedreira, D.D. Fries, D.L.S. Dias, E.G.L. Costa, A.J. Figuereido, A.A. Seixas, C.C. Pacheco, and B.M. Santiago. 2020. Plant growth regulator and soil fertilizer improve production and growing stage of *Brachiaria decumbens*. Grassl. Sci. 66(2), 102-109. Doi: https://doi.org/10.1111/grs.12260
- Schiavon, A.V., G.L. Leivas, E.E. Delazeri, A.S. Alves, P.C. Mello-Farias, and L.E.C. Antunes. 2021. Características físico-químicas de amora-preta 'Tupy' colhidas em diferentes estádios de maturação e mantidas sob refrigeração. Sci. Electronic Arch. 14(8), 39-46. Doi: https://doi.org/10.36560/14820211430
- Tadeu, M.H., R. Pio, A.S. Tiberti, M.A. Figueiredo, and F.B.M. Souza. 2012. Enraizamento de estacas caulinares e radiculares de *Rubus fruticosus* tratadas com AIB. Rev. Ceres 59(6), 881-884. Doi: https://doi. org/10.1590/S0034-737X2012000600021
- Tiberti, A.S., R. Pio, C.N. Assis, K.N. Silva, and M.H. Tadeu. 2012. Propagação do 'Boysenberry' por estaquia e mergulhia. Cienc. Rural 42(3), 423-428. Doi: https://doi. org/10.1590/S0103-84782012000300007
- Villa, F., R. Pio, N.N.J. Chalfun, T.C.A. Gontijo, and L.F. Dutra. 2003. Propagação de amoreira-preta utilizando estacas lenhosas. Cienc. Agrotec. 27(4), 829-834. Doi: https://doi.org/10.1590/S1413-70542003000400013
- Villa, F., D.R. Stumm, D.F. Silva, F.J. Menegusso, G. Ritter, and T.R. Kohler. 2018. Rooting of Black raspberry with plant growth regulator. Cienc. Rural 48(3), e20161023. Doi: https://doi.org/10.1590/0103-8478cr20161023
- Zheng, Y., Z. Gao, and Z. Zhu. 2016. DELLA-PIF modules: old dogs learn new tricks. Trends Plant Sci. 21(10), 813-815. Doi: https://doi.org/10.1016/ j.tplants.2016.08.006