

# Influence of indole-butyric acid and substrate type on vegetative propagation of native Peruvian blueberry (*Vaccinium* sp.)



Influencia del ácido indol butírico y del tipo de sustrato en la propagación vegetativa del arándano nativo peruano (*Vaccinium* sp.)

https://doi.org/10.15446/rfnam.v77n3.109393

Tito Sanchez-Santillan1\*, Henry Santillan-Culquimboz<sup>2</sup> and María Huamán Vela<sup>3</sup>

## ABSTRACT

# Keywords:

Auxin Coconut fiber Microtunnel Native fruit tree Rooting of cuttings In the Amazon region of Peru, native blueberries are found in high Andean areas, where they are associated with small shrubs and mosses. These blueberries prefer shallow soils with a sandy-clay texture and low fertility. However, their population is threatened by their limited regenerative capacity and various anthropogenic factors. The aim of this study was to evaluate the influence of indole butyric acid and substrate type on the vegetative propagation of native Peruvian blueberry (Vaccinium sp.) grown in microtunnel. The experiment was conducted under a complete randomized design with the factorial arrangement; A: substrate (sand 100%, sand + coconut fiber 1:1 v/v and coconut fiber 100%) and B: AIB concentrations (1, 2 and 3 g L<sup>-1</sup>) and control (0 g L<sup>-1</sup>), giving 12 treatments, three replicates and 36 experimental plots. In the field, apical shoots of blueberry with semi-lignified and vigorous stems were collected. In the laboratory, they were disinfected with fungicide and cut to a size of 7 cm. Subsequently, they were treated with AIB and planted in prepared substrates. After 120 days in the microtunnel, it was observed that blueberry cuttings showed higher survival in sand + coconut fiber (94.7%), rooting (73.8%), root number (6.9), and root growth (9.2). AIB concentrations at 2 and 3 g L<sup>-1</sup> had a greater effect on rooting, with values above 60%. The use of suitable substrates and auxin concentrations significantly favors the vegetative propagation of native blueberries. This propagation technique is postulated as a promising alternative for the mass propagation of this species for the conservation and rehabilitation of degraded ecosystems.

### RESUMEN

En la región Amazonas del Perú, los arándanos nativos se encuentran en zonas altoandinas, donde Palabras clave: se asocian con pequeños arbustos y musgos. Estos arándanos prefieren suelos poco profundos con Auxina textura arcillo-arenosa y de baja fertilidad. Sin embargo, su población se ve amenazada por su limitada Fibra de coco capacidad regenerativa y diversos factores antropogénicos. El objetivo de este estudio fue evaluar la Microtúnel influencia del ácido indol butírico y del tipo de sustrato en la propagación vegetativa del arándano nativo Frutal nativo Clonación peruano (Vaccinium sp.) cultivado en microtúnel. El experimento se realizó bajo un diseño completo al azar con arreglo factorial; A: sustrato (arena 100%, arena + fibra de coco 1:1 v/v y fibra de coco 100%) y B: concentraciones de AIB (1, 2 y 3 g L<sup>-1</sup>) y un testigo (0 g L<sup>-1</sup>), dando 12 tratamientos, 3 repeticiones y 36 unidades experimentales. En el campo, se recolectaron brotes apicales de arándano con tallos semilignificados y vigorosos. En el laboratorio, fueron desinfectados con fungicida y cortados a un tamaño de 7 cm. Posteriormente, se trataron con AIB y se plantaron en sustratos preparados. Tras 120 días en el microtúnel, se observó que los esquejes de arándano mostraron una mayor supervivencia en arena + fibra de coco (94,7%), enraizamiento (73,8%), número de raíces (6,9) y crecimiento radicular (9,2). Las concentraciones de AIB a 2 y 3 g L<sup>-1</sup> tuvieron un mayor efecto en el enraizamiento, con valores superiores al 60%. El uso de sustratos y concentraciones adecuadas de auxina favorece significativamente la propagación vegetativa del arándano nativo. Esta técnica de propagación se postula como una alternativa prometedora para la propagación masiva de esta especie con fines de conservación y rehabilitación de ecosistemas degradados.

<sup>1</sup>Research Institute for the Sustainable Development of Ceja de Selva, Universidad Nacional Toribio Rodríguez de Mendoza de Amazonas, Chachapoyas, Peru. titosanchezsantillan@gmail.com

<sup>2</sup>Professional School of Agricultural Engineering, Universidad Nacional Toribio Rodríguez de Mendoza de Amazonas, Chachapoyas, Peru. henry280401@gmail.com <sup>(D)</sup> <sup>3</sup>Graduate School of the Universidad Nacional Toribio Rodríguez de Mendoza de Amazonas, Chachapoyas, Peru. marihuamanv170@gmail.com <sup>(D)</sup> \*Corresponding author



#### 10828

n recent years, berries in Peru have become very important in the food trade. Such is the case of the blueberry, which includes several species and hybrids of the genus *Vaccinium* (García et al. 2013). The latter is home to about 500 species with a wide geographic distribution, reported mainly throughout the Americas (Mendoza et al. 2020).

The Peruvian native blueberry (*Vaccinium* sp.) is a perennial species of the Ericaceae family (Mostacero et al. 2015). Currently, this fruit presents a growth in its consumption due to its nutraceutical qualities, mainly its high percentage of antioxidants and its low levels of sugars (Tejada Alvarado et al. 2019). It also possesses bioactive compounds that prevent the risk of degenerative and cardiovascular diseases (Hernández et al. 2017). These aspects allowed it to take on greater importance, amplifying its development prospects, which has motivated the establishment of plantations in the Amazon region.

According to Mendoza et al. (2020), blueberry propagation can be done by botanical seed and vegetative seed. Regarding the first method, this species presents limitations, in terms of seed availability, added to the high dormancy of seeds (Suárez-Ballesteros et al. 2018; Jiménez-Bonilla and Abdelnour 2018). On the other hand, with vegetative seeds, it turns out to be a more advantageous technique, since seeds can be available all year round and genotypes with superior agronomic characteristics can be propagated (Mendoza et al. 2020).

In vegetative propagation, there are endogenous and exogenous factors that favor root formation in cuttings (Castro-Garibay et al. 2019). Saini et al. (2013), mention that auxins have important functions in cuttings, these act in biosynthesis, transport, and signaling during the rooting phase. The most widely used auxin is indole butyric acid (IBA), due to its stability and easy translocation in plants, and can be applied in wide ranges of doses in a large number of species (Báez-Pérez et al. 2015).

Another relevant factor in rooting is the substrate, thanks to its textural properties that allow it to retain temperature, humidity, and porosity during root formation and growth (Yukari et al. 2013). According to Castrillón et al. (2008), the most used substrates for rooting stakes are agricultural soil, sand, peat, vermiculite, pumice, compost, coconut fiber, and rice husk, all with different effects depending on the species. Frías-Moreno et al. (2021) mentioned that to propagate species of the Ericaceae family, it is necessary to use substrates rich in organic matter (Frías-Moreno et al. 2021).

In research conducted on blueberries, Tejada Alvarado et al. (2019), reported that auxin AIB at a concentration of 100 to 200 mg L<sup>-1</sup>, generated better rooting and root growth percentage. In the same line, Tejada-Alvarado et al. (2021), tested the effect of AIB concentrations and different genotypes of native blueberry, achieving and higher rooting with the concentration of 2,000 mg L<sup>-1</sup>.

To find effective techniques for the multiplication of native species in a vulnerable state, the aim of this study is to evaluate the influence of indole butyric acid and the type of substrate on the vegetative propagation of the native Peruvian blueberry (*Vaccinium* sp.) grown in microtunnel.

# MATERIALS AND METHODS Collection of biological material

Blueberry cuttings were collected from remnant plants in natural forests in the province of Rodriguez de Mendoza. These plants had an average height of 0.40 m and were branched. In the early morning hours, apical shoots of 10 cm in length were cut. They were then covered with kraft paper and placed in a properly labeled and conditioned technopor box. In addition, the samples were moistened with a hand sprayer to keep the vegetative material turgid and immediately transferred to the laboratory.

### Preparation and sowing of planting material

In the laboratory, the cuttings were standardized to a size of 7 cm. They were then subjected to a disinfection process with a fungicide (mancozeb + propineb at 1g L<sup>-1</sup> of water) and left to rest for 3 minutes. Subsequently, the cuttings were prepared for auxin treatment by removing the basal leaves to expose the stem to 1.5 cm. A straight cut was made and the cuttings were immersed in an auxin solution of Indole-butyric acid with a purity of 98% diluted in 96 ° alcohol at various concentrations (1, 2, and 3 g L<sup>-1</sup>) along with a control (0 g L<sup>-1</sup>). The excess solution was removed, and the cuttings were allowed to volatilize for 6 to 10 min at a constant temperature of 20 °C.

At the same time, the substrates were prepared (sand 100%, sand + coconut fiber 1:1 v/v, and coconut fiber 100%), disinfected in an autoclave at 121 °C for 3 h, then allowed to dry and eliminate the excess water, until leaving it in field capacity; these substrates were placed in germination trays of 72 cavities, properly distributed according to design.

The cuttings were placed by introducing the auxin-treated base at a depth of no more than 1.5 cm, then a slight pressure was applied to the substrate to put it in direct contact with the cuttings and also to avoid leaving air chambers.

The trays were finally placed in a microtunnel of 3.0x1.0x0.90 m, in which the temperature (>18 °C) and relative humidity (>80%) were controlled and a nebulized irrigation system with forget-type nozzles was incorporated.

### Variables studied

After 120 days, the following variables were evaluated: rooting, number of roots, and root size for each factor and the interaction of these.

#### Experimental design and data analysis

The experiment was conducted under a completely

randomized design with a bifactorial. Factor A corresponded to the substrate, with three levels: sand, sand + coconut fiber, and coconut fiber. Factor B was the IBA dose, with four levels: 0, 1, 2, and 3 g L<sup>-1</sup>. The data complied with the assumptions of normality and homogeneity of variances, therefore, an analysis of variance ( $\alpha$ =5%) was performed. Processing of all data was performed with InfoStat Statistical Software version 2020.

### **RESULTS AND DISCUSSION**

In the overall analysis, significant differences were identified between substrates in rooting (P<0.05), as well as in survival, number, and length of roots (P<0.01). Both the percentage of rooted cuttings and the number of roots showed a high significant difference (P<0.01) between the different doses of AIB; in addition, a significant difference (P<0.05) was observed in survival. However, no significant effects were found in the interaction between both factors (Table 1). On the other hand, Yukari et al. (2013) mentioned that the factors substrate and AIB doses act independently in the rooting process, suggesting that the type of substrate and AIB doses do not affect the percentage of rooted cuttings of *Rubus* spp. and that the application of AIB is even unnecessary.

**Table 1.** Probability *P* value in the rooting of native blueberry mini-shoots with different substrates and AIB concentrations.

Source of variation	P-value				
	Survival (%)	Rooted cuttings (%)	Number of roots	Root length	
Substrate	0.0008**	0.0107*	0.0023**	0.0040**	
Dose	0.0237*	0.0001**	0.0039**	0.6349	
Substrate*Dose	0.1562	0.5297	0.0000	0.2039	

\*=significant (*P*<0.05); \*\*=highly significant (*P*<0.01).

The 5% Tukey test (Table 2) was performed for both factors. In the variables of the substrate factor, two ranges of significance were registered; where the sand + coconut fiber substrate registered a statistical difference concerning the other treatments, presenting a higher percentage of survival and rooting; with 94.7 and 63.8%, respectively, as well as a greater number (6.9) and length of roots (9.2 cm). Research conducted by Frías-Moreno et al. (2021) in raspberry, showed that organic matter substrates presented greater efficiency in propagation with an increase in the survival of the number of plants, and also mentioned that substrates with a high content of organic matter and

adequate nutrient composition favor vegetative growth. Regarding AIB doses, a statistical difference was observed in the survival percentage at the 3 mg L<sup>1</sup> concentration compared to the other doses, also showing the lowest survival percentage (72.92%), which contrasts with the results of Marangon and Biasi (2013), who suggest that an increase in AIB concentration results in a reduction in the percentage of dead cuttings. To rooting percentage, two significant ranges were identified that can be associated with two groups: doses of 0 and 1 g L<sup>-1</sup> form one group, while 2 and 3 g L<sup>-1</sup> constitute another group. Although no statistical differences were found within each group,

#### 10830

both groups differed from each other, with the second group (2 and 3 g  $L^{-1}$ ) showing the best rooting results. Therefore, the choice of dose for rooting will depend on factors internal or external to the study.

In support of these findings, Marangon and Biasi (2013) note that the highest rooting percentages in different

blueberry varieties were obtained with concentrations of 2 g L<sup>-1</sup>. This concentration also yielded promising results in microscopic cutting of the apical portion of branches of the Climax variety (Schuch et al. 2007). Regarding root number, the 1 g L<sup>-1</sup> concentration of AIB showed the best results with a significant statistical difference. However, no significant effects on root length were observed (Table 2).

Factor	Survival (%)	Rooting (%)	NR	LR
Substrate				
Sand	76.6 <sup>b</sup>	51.3 <sup>⊳</sup>	5.6 <sup>b</sup>	6.6 <sup>b</sup>
Sand + coconut fiber	94.7 <sup>a</sup>	63.8ª	6.9ª	9.2ª
Coconut fiber	4.2 <sup>b</sup>	52.2 <sup>b</sup>	5.8 <sup>b</sup>	<b>7.1</b> ⁵
Dose de AIB (ppm)				
0	95.5ª	45.4 <sup>b</sup>	5.6 <sup>b</sup>	7.9ª
1,000	80.8 <sup>ab</sup>	47.1 <sup>b</sup>	7.2a	8.2ª
2,000	<b>77.1</b> <sup>ab</sup>	64.6ª	5.8 <sup>b</sup>	7.7ª
3,000	72.9 <sup>b</sup>	65.8ª	5.9 <sup>b</sup>	7.0ª

Table 2. Multiple comparisons of means according to Tukey post-hoc test ( $\alpha$ =5%) for rooting variables of native blueberry mini shoots.

NR: number of roots; LR: root length; Means with equal letters do not differ statistically from each other ( $\alpha$ =0.05).

According to Castrillón et al. (2008), the most important factors in seedling formation are: sources of vegetative material, rooting media, treatments with rooting stimulators, and environmental conditions. In the Tukey test in the interaction of factors (substrate \* AIB dose), the best results in the variable number of roots were obtained with the 1 g L<sup>-1</sup> dose of AIB in the Sand + coconut fiber substrate, possibly due to its ability to

retain adequate moisture and help in the interaction with AIB. Less encouraging results were observed in the sand substrate without the application of AIB, while the average in the coconut fiber substrate decreased more than the control group at the 2 g L<sup>-1</sup> AIB dose (Figure 1).

In the root length variable, a significant effect was observed in the Sand + coconut fiber substrate with a dose of

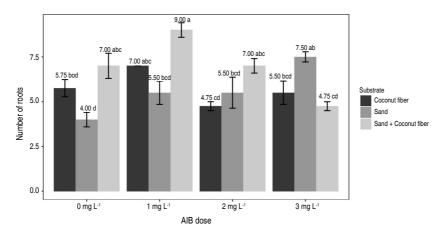


Figure 1. Effect of the interaction between substrate and AIB dose factors on the number of roots of Vaccinium sp.

1 g L<sup>-1</sup> of AIB, showing better results. In the Sand + coconut fiber substrates, no statistical differences were found in any AIB dose (Figure 2). However, Báez-Pérez

et al. (2015) indicate that the rooting process occurs at the expense of the vegetative material, i.e., the presence or absence of nutrients in a substrate will not affect the rooting power of a cutting, but is subject to the vigor of the mother plant.

The substrate sand + coconut fiber gave the best results in the variables number and length of roots at a concentration of 1 g  $L^{-1}$  (Figures 1 and 2). This substrate presents characteristics of good aeration, structure, moisture retention capacity, and drainage, among others (Picolotto et al. 2013); which maximize the effects of the AIB hormone. Likewise, Kumar et al. (2022)

mentioned that exposure to high auxin concentrations produces inhibitory effects on root number and length, which would explain the downward trend in the means of the variables with increasing doses of AIB. On the other hand, the sand substrate, having a lower moisture retention capacity and therefore higher porosity, seems to suppress the effects of AIB, presenting an increasing trend with increasing doses of AIB; that is, in the results shown, the substrate variable is a factor that conditions the effects of Auxin.

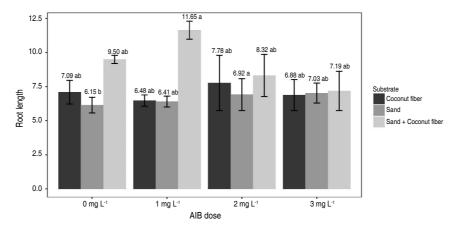


Figure 2. Effect of the interaction between substrate factors and AIB dose on root length of Vaccinium sp.

Figure 3 illustrates the clonal propagation process of native blueberries, depicting the blueberry mother plants in the field and the rooting of minicutting at 120 days, utilizing various substrates and AIB doses. These findings underscore the importance of meticulously selecting substrates and AIB doses to ensure a successful rooting process during the clonal propagation of native blueberries. Considering these variables is crucial for achieving optimal plant development and ensuring success in the clonal reproduction of this species.




Figure 3. Clonal propagation of native blueberry; A. Blueberry mother plants in the field; B. Rooting of minicutting at 120 days, with different substrates and AIB doses.

### CONCLUSION

The substrates used in the study had different effects on the native blueberry mini-stakes. The sand-based substrate favored survival and, in combination with coconut fiber, favored the rooting of the cuttings. AIB auxin, used at a concentration of 2 g L<sup>-1</sup>, considerably improved the rhizogenic capacity of the cuttings. This study demonstrates the feasibility of propagating native blueberries using available substrates and effective auxins. The developed technique turns out to be a promising alternative for the mass reproduction of native species for the conservation and rehabilitation of degraded ecosystems.

#### REFERENCES

Báez-Pérez A, González-Molina L, Solís Moya E et al (2015) Effect of the application of indole-3-butyric acid in production and quality of wheat (*Triticum estivum* L.). Revista Mexicana de Ciencias Agrícolas 6(3): 523–537. https://www.scielo.org.mx/pdf/remexca/v6n3/v6n3a7.pdf

Castrillón JC, Carvajal E, Ligarreto, G and Magnitskiy S (2008) El efecto de auxinas sobre el enraizamiento de las estacas de agraz (*Vaccinium meridionale* Swartz) en diferentes sustratos. Agronomía Colombiana 26(1): 16-22. http://scielo.org.co/pdf/agc/v26n1/v26n1a03.pdf

Castro-Garibay SL, Villegas-Monter A and Contreras-Garibay Maya R (2019) Enraizamiento de estacas en tres cultivares de arándano (*Vaccinium corymbosum* L.). Agroproductividad 12(3): 63-68. https:// doi.org/10.32854/agrop.v0i0.1328

Frías-Moreno MN, Olivas Orozco GI, González Aguilar GA, Jacobo Cuellar JL et al (2021) Sustratos y ácido indol-3-butírico en la propagación de frambuesa. Terra Latinoamericana 39: 1-10. https:// doi.org/10.28940/terra.v39i0.753

García Rubio J, García González de Lena G and Ciordia Ara M (2013) Situación actual del cultivo del arándano en el mundo. Tecnología Agroalimentaria: Boletín informativo del SERIDA.

Hernández Hernández I, Benito Bautista P and Arellanes Juárez N (2017) Evaluación de calidad del fruto de arándano (*Vaccinium corymbosum* L.) var. Biloxi, en dos regiones del estado de Oaxaca. Universidad & Ciencia 6: 256-273.

Jiménez-Bonilla V and Abdelnour Esquivel A (2018) Protocolo de micropropagación de arándano nativo de Costa Rica (*Vaccinium consanguineum*). Scielo 31(1): 144-159.

Kumar P, Patel PK and Sonkar MK (2022) Propagation through juvenile shoot cuttings in difficult-to-root Dalbergia latifolia – examining role of endogenous IAA in adventitious rooting. Plant Physiology Reports 27(2): 242–249. https://doi.org/10.1007/s40502-022-00664-x

Marangon MA and Biasi LA (2013) Estaquia de mirtilo nas estações do ano com ácido indolbutírico e aquecimento do substrato. Pesquisa Agropecuária Brasileira 48(1): 25-32. https://doi.org/10.1590/S0100-204X2013000100004

Mendoza W, , Lopéz-Medina S, Mostacero-León J et al (2020) Determinación de las concentraciones adecuadas de 2,4 diclorofenoxiacético y Kelpak en el enraizamiento de estacas de *Vaccinium floribundum* Kunth "pushgay". Manglar 17(1): 21-25. http:// doi.org/10.17268/manglar.2020.004

Mostacero León J, Rázuri González T and Gil Rivero AE (2015) Fitogeografía y morfología de los *Vaccinium* (Ericaceae) "arándanos nativos" del Perú. INDES Revista de Investigación para el Desarrollo Sustentable 3(1): 43-52.

Picolotto L, Dos Santos Pereira I, Kleinick Vignolo G et al (2013) Enraizamiento de Mirtileiro em diferentes substratos. Congrega Urcamp. https://ainfo.cnptia.embrapa.br/digital/bitstream/item/91645/1/25.pdf

Saini S, Sharma I, Kaur N and Kumar Pati P (2013) Auxin: a master regulator in plant root development. Plant Cell Reports 32: 741-757. https://doi.org/10.1007/s00299-013-1430-5

Schuch MW, De Rossi A, Damiani CR and Campos Soares G (2007) Iba and substrate in the plantlets production of blueberry cv.'Climax' through microcuttings. Ciência Rural 37(5): 1446-1449. https://doi.org/10.1590/S0103-84782007000500036

Suárez-Ballesteros CI, Calderón-Hernández M and Mancipe-Murillo C (2018) Propagación sexual y tolerancia a la desecación del agraz (*Vaccinium meridionale* Sw) de tres fuentes semilleras localizadas en Ráquira, San Miguel de Sema (Boyacá) y Gachetá (Cundinamarca). Revista De La Academia Colombiana De Ciencias Exactas, Físicas y Naturales 42(163): 207-215. https://doi.org/10.18257/raccefyn.614

Tejada Alvarado JJ, Oliva M, Collazos Silva R, Vilca Valqui NC and Huaman Huaman E (2019) Efecto del ácido indolbutírico (AIB) sobre el enraizamiento y adaptabilidad de segmentos nodales de arándano (*Vaccinium corimbosum* L.). Revista de Investigación de Agroproducción Sustentable 3(3): 24-29. https://www.semanticscholar. org/reader/465f2e2d5e67866190298853c1ba44e973caed72

Tejada-Alvarado JJ, Meléndez-Mori JB, Vilca-Valqui NC, Huaman-Huaman E and Oliva M (2021) Enraizamiento de esquejes de arándanos silvestres (*Vaccinium* spp.) del noreste peruano. Acta Agrobotánica 74 (7413). https://doi.org/10.5586/aa.7413

Yukari Yamamoto L, Koyama R, Silva Borge WF et al (2013) Substratos no enraizamento de estacas herbáceas de amora-preta Xavante. Ciência Rural 43(1): 15-20. https://doi.org/10.1590/S0103-84782012005000135